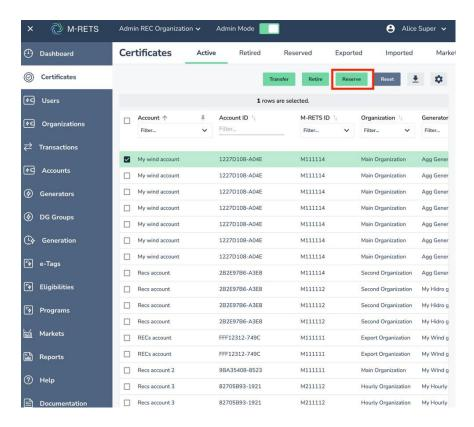


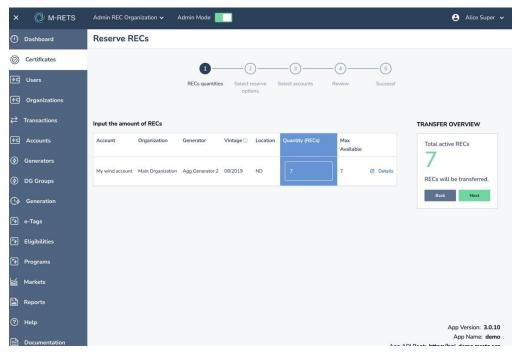
Midwest Renewable Energy Tracking System, Inc. 60 South 6th Street, Suite 2800 Minneapolis, MN 55402

WREGIS cannot export and officially they do not support WREGIS to M-RETS imports as of right now. WREGIS does have a Reserve account where RECs can be used off system. While we have facilitated an Import using the Reserve functionality in WREGIS for scenarios where a WREGIS/MRETS participant is contractually obligated to deliver RECs, we discourage all Imports until the WREGIS to M-RETS Export functionality is developed.

Step 1: Select the active certificates you would like to reserve and click "reserve"

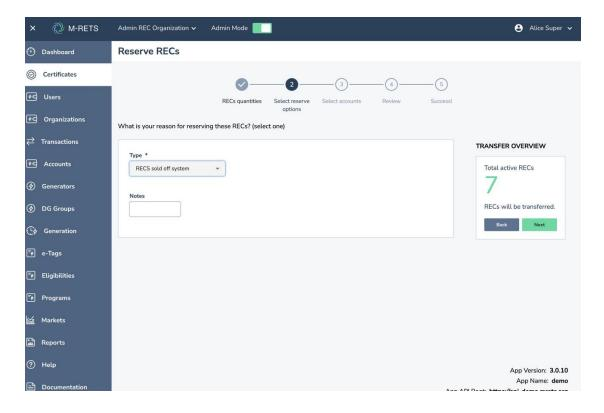


Step 2: Select the quantity of certificates and click next.



Step 3: Select "RECs sold off system" as the reserve type. In the notes field input the name of the receiving M-RETS Organization with this format:

Notes: 'Export to M-RETS Organization: [Name of M-RETS Organization]'



- Step 4: Select the reserve account in the tracking system that you would like the certificates reserved to. If you do not have one you need to create a reserve account under "accounts".
- Step 5: Review the transaction and validate that the information is correct if it is click "reserve".
- Step 6: Navigate to the "transactions tab", you will need to download the csv that contains the reserve transactions that you just performed. The screenshot below shows the transaction report with sensitive information redacted.



Step 7: Attach the transaction csv that shows the reserves to an email to systemadmin@mrets.org, the import will be processed in one business day. Please make the subject line WREGIS to M-RETS Export "mm-dd-yy".